

Data Sheet **P1E** Oxigen Service Pressure Sensor



Main Features

Pressure Ranges	10 bar up to 400 bar (gage)*
Electrical Connection	M12 - 4 Pole, 18mm connector, 9.4mm connector*
Pressure Connection	G1/4A DIN 3852-A*
Housing Material	304 Stainless Steel (1.4301)
Output Signal	4 - 20 mA*

* for more options see How to Order

Attributes

- Hermetically Sealed Compact & Light-weight
- Cleanliness in Accordance with ISO 15001
- Wetted Parts Free of Oil and Greas
- Resistant to Chemical Attack
- Superior Long-Term Stability & Repeatability
- No Internal Seal

Typical Applications

- Medical Air Plant Sector
- Medical Gas Control Systems.
- Medical Gas Control Manifolds.
- Medical Gas Storage.
- Delivery systems
- Nitrogen and Oxygen Plants

Description

Specially designed for oxygen service, supply and transport applications Kavlico's P1E pressure sensor apply ISO15001 cleaning procedures and are delivered with a protection cap on the thread in an individual hermetically sealed packaging. P1E sensors are approved to be used in medical gas service applications such as breathing oxygen and high pressure oxygen service and distribution applications.

The sensor offers a compact, low weight and a hermetically sealed design that incorporates Kavlico's thin film strain gauge technology in a 304 stainless steel housing. Due to the hermetically sealed design the sense element is impervious to almost any media, and does not require an internal seal. The robust design ensures high repeatability and long term stability. P1E sensors are designed for a wide range of liquid and gaseous media and a wide temperature range from -30° C to +100°C (media to 120°C). To ensure a world-wide usage the senor is cULus listed and CE certified.



Technical Specifications

Pressure Ranges

from 0 to	bar (gage)	10	16	25	100	250	400
Proof pressure	bar (gage)	20	32	50	200	375	600
Burst pressure	bar (gage)	100	160	200	600	1000	1600

Physical

Operating Life Cycle	min. 10 million full pressure cycles over the full range
Vibration Resistance	IEC 60068-2-64 (RANDOM) 20 PSD
Shock Resistance	25 g minimum according to DIN EN 60068-2-27
Drop Test	1 meter drop on concrete as per SAE J1455 / DIN EN 60068-2-3-1
Weight	Approx. 50 grams (without mating connector)
Ingress Protection	IP 65 or IP67 - depending on electrical connector
Medium Temperature	-30°C to + 120°C
Environmental Temperature	-30°C to + 100°C
Storage Temperature	-30°C to + 100°C
Media	All class II fluids and gases compatible with stainless steel 304 (1.4301)

Performance

Accuracy *1	≤ 0.5 % of span *3
Non-linearity *2	0.2 % of span *3
Non-repeatability	0.1 % of span
1-year stability	0.2 % of span
Temp. Coefficients - Zero	0.2 % of span / 10 K within temperature range 0°C to + 80°C
Temp. Coefficients - Span	0.2 % of span / 10 K within temperature range 0°C to + 80°C

¹¹ Including non-linearity, hysteresis, non-repeatability, zero point and full scale error (corresponds to error of measurement per IEC 61298-2). Adjusted in vertical mounting position with pressure port down.

¹² BFSL according to IEC 61298-2 reference conditions to EN 61298-1

"3 Others on request

Electrical

Output Signal	420 mA
Operating Supply Signal	8-30 VDC
Power Consumption	≤ 600 mW
Overvoltage Protection	min. 33 VDC
Short-circuit Proofness	not applicable
Insulation Voltage	500 VDC
Reverse Polarity Protection	Yes *4
Load	\leq (Vsup-8 VDC)/(0.02 A) [Ω]
Response Time	\leq 2 ms max. to 63% of full scale pressure with step change on input
^{*4} for min. 10 seconds on assigned pins	

Approvals & Certificates

CE Compliance	Pressure equipment directive 97/23/EC EMC directive 2004/108/EEC, EN 61 326 Emission (Group 1, Class B) and Immunity (industrial locations), EMI, ESD protected
Cleanliness specification	In accordance with ISO 15001
ROHS	2011/65/EU ROHS Directive

Dimensions

Pressure Sensor with Electrical Connection

Dimensions in mm [Inch]

Output

4-20 mA

	M12 Pin (Call Outs		
Output	Pin 1	Pin 2	Pin 3	Pin 4
4-20 mA	Vsup		lout	

18 mm Pin Call Outs

Pin 1


Vsup

Pin 2

lout


Pin 3

Pin 4

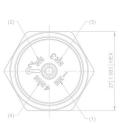








	9.4 mm Pir	n Call Outs		
Output	Pin 1	Pin 2	Pin 3	Pin 4
4-20 mA	Vsup	lout		





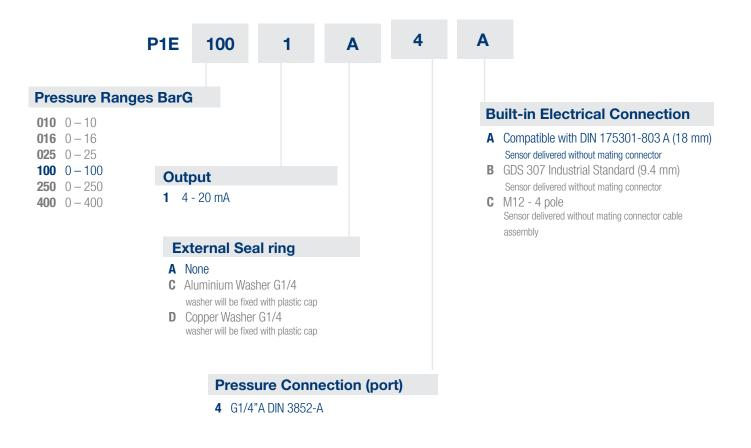
Pressure Connections and Recommended Installation Torque

Dimensions in mm [Inch]



Thread External	Name	G1/4A DIN 3852-A
	Thread	External
Torque 20 Nm	Torque	20 Nm

How to Order



Example:

P1E-100-1-A-4-A

Description:

P1E Sensor, 0 - 100 bar Gage, 4...20 mA Electrical Output, no external seal ring, G1/4" A DIN 3582-A Pressure Connection, with Built-in Connector Compatible with DIN175301-803 A (18mm)



Before installation and operation, ensure that the appropriate pressure sensor has been selected in terms of pressure range, design and specific measuring conditions. Non-compliance can result in serious injury and/or damage to the equipment.

Warning: The product information contained in this catalogue is given purely as information and does not constitute a representation, warranty or any form of contractual commitment. Kavlico reserve the right to modify their products without notice. It is imperative that we should be consulted over any particular use or application of our products and it is the responsibility of the buyer to establish, particularly through all the appropriate tests, that the product is suitable for the use or application. Under no circumstances will our warranty apply, nor shall we be held responsible for any application (such as any modification, addition, deletion, use in conjunction with other electrical or electronic components, circuits or assemblies, or any other unsuitable material or substance) which has not been expressly agreed by us prior to the sale of our products.



- Manufacturing Facility
- Commercial Office



Contact Information

North America

Custom Sensors & Technologies (CST) 235 E. Main St., Suite 102A Northville, MI 48167, USA Phone: +1 (248) 465-0815 Fax: +1 (248) 465-0810 E-mail: pressure.sensors@kavlico.com

India

Custom Sensors & Technologies (CST) Trident Tower, No. 23, 4th Floor, 100 Feet Road Ashoka Pillar Road, 2nd Block, Jaydnagar Bangalore - 560011, India Phone: +91 80 4113-2204/05 Fax: +91 80 4113-2206 E-mail: india@cstsensors.com

Europe

Custom Sensors & Technologies (CST) Potsdamer Strasse 14 32423 Minden, Germany Phone: +49 571 3859-0 Fax: +49 571 3859-119 E-mail: info@kavlico.de

South Korea

Custom Sensors & Technologies (CST) 14F, Kbiz DMC Tower, 189, Seongam-ro, Mapo-gu, Seoul, Korea 121-904 Phone: +82 2 2629-8312 Fax: +82 2 2629-8310 E-mail: korea@cstsensors.com

China

Custom Sensors & Technologies (CST) 11th Floor, Chang Feng International Tower, 89 Yunling Road (east), Putuo District Shanghai - 200062, China Phone: +86 (21) 8025 7166 Fax: +86 (21) 6107 1771 E-mail: china@cstsensors.com

East Asia & Pacific Countries

Custom Sensors & Technologies (CST) 10/F, Wharf T&T Centre, Harbour City, 7 Canton Road, Tsim Sha Tsui, Kowloon, HONG KONG Phone: +852 3960 6473 Fax: +852 3669 7111 E-mail: eap@cstsensors.com

© 2015 Kavlico. All rights reserved. Kavlico's General Terms & Conditions apply and can be found on our website.

